# **Swing Gate**





In-built modularity assists install and repairs and the highvisibility properties make prevention of accidents a priority.

#### **HYGIENIC & ULTRA-LOW MAINTENANCE**

Hygiene seals and no ingress points are revolutionary for sensitive environments and the non-scratch, non-corrosive, non-repaint properties of the system create huge savings.

#### **GUIDANCE & PROTECTION**

Essential as part of pedestrian walkways, Swing Gates will manage access to dangerous vehicle zones and provide clear and durable entry/exit points.

We service the power cars, which are the engines of the train, and therefore big units. We need to have access to these but also adequate protection once we are working on them. Therefore, A-SAFE's solution of Pedestrian Barriers with Swing Gates is ideal - practical and offering maximum protection.

**FIRST GREAT WESTERN Depot Manager** 

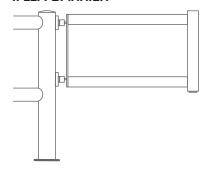
PROTECTING...



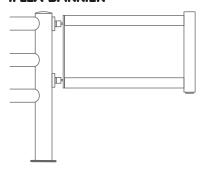
# **Swing Gate**



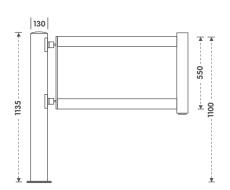
## GATE POST PEDESTRIAN HANDRAIL IFLEX BARRIER



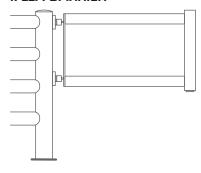
## GATE POST PEDESTRIAN +3 IFLEX BARRIER



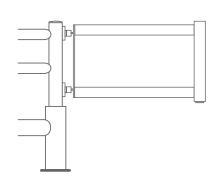
### **DIMENSIONS**



GATE POST PEDESTRIAN +4 IFLEX BARRIER



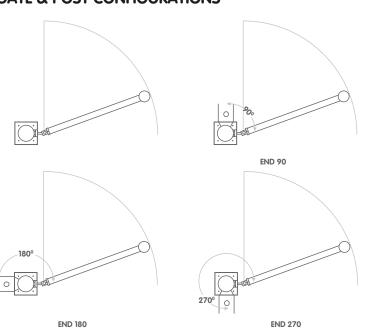
# GATE POST TRAFFIC PLUS IFLEX BARRIER



| ------ 1000 / 1200 / 1300 / 1400 -------| | ------800 / 1000 / 1100 / 1200 ------

All dimensions in mm

### **GATE & POST CONFIGURATIONS**



#### **COMPONENTS**

